Building AMERICA'S Future... Today!

1 Pa



Two-Story

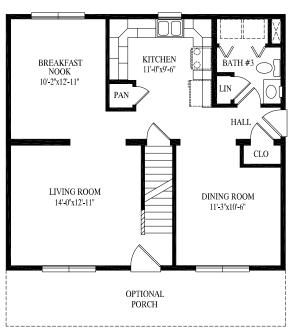





Klondike

W.I.C.

BEDROOM #1 11'-3"x16'-7" 27' 6" x 30' 825 sq. ft. 1st floor 27' 6" x 30' 825 sq. ft. 2nd floor 1650 total sq. ft.





BEDROOM #3 10'-0"x10'-6"

> BEDROOM #2 14'-0"x12'-11"

CLO

BATH #1

HALL

○□○ BATH #2

LIN





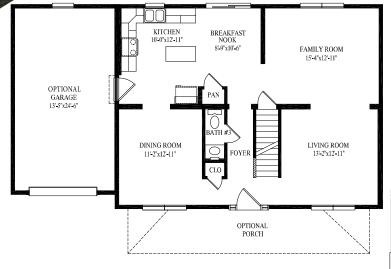
McKenna

27' 6" x 32'/40' 978 sq. ft. 1st floor 27' 6" x 32'/40' 978 sq. ft. 2nd floor 1956 total sq. ft.



LILLI





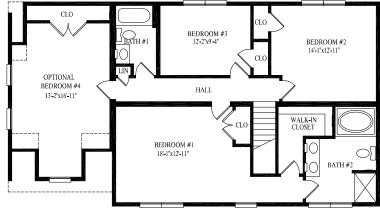
Brookville

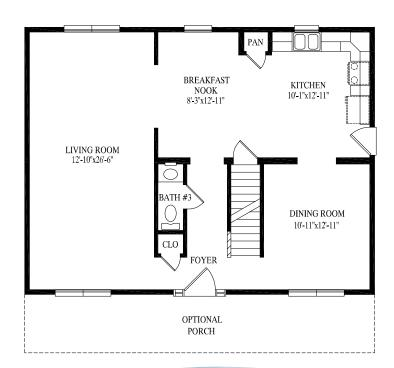
27' 6" x 36' 990 sq. ft. 1st floor

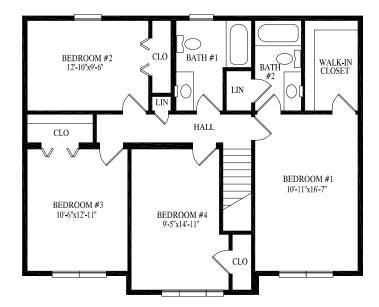
27' 6" x 36' 990 sq. ft. 2nd floor

1980 total sq. ft.

2280 total sq. ft. with optional garage and 4th bedroom





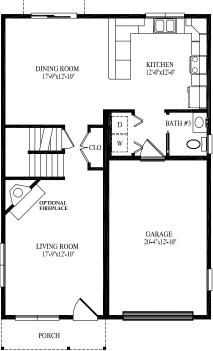


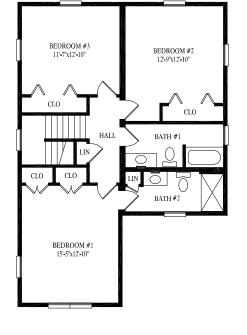
Morris

27' 6" x 36' 990 sq. ft. 1st floor 29' 6" x 36' 1018 sq. ft. 2nd floor 2008 total sq. ft.









Brighton

27' 6" x 40' 1100 sq. ft. 1st floor 27' 6" x 40' 936 sq. ft. 2nd floor 2036 total sq. ft.

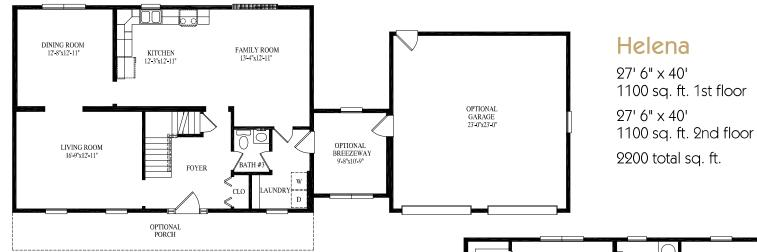


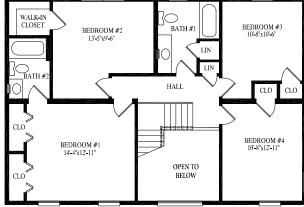
Delaware

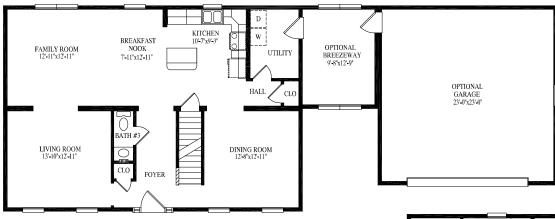
23' 8" x 45' 2" 1073 sq. ft. 1st floor 23' 8" x 43' 3" 1026 sq. ft. 2nd floor 2099 total sq. ft.

DELAWARE



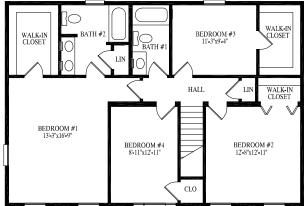






Niagara

27' 6" x 40' 1100 sq. ft. 1st floor 27' 6" x 40' 1100 sq. ft. 2nd floor 2200 total sq. ft.

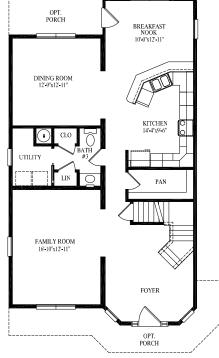






Monroe

27' 6" x 40'/48' 1204 sq. ft. 1st floor 27' 6" x 45' 6"/48' 1280 sq. ft. 2nd floor 2484 total sq. ft.

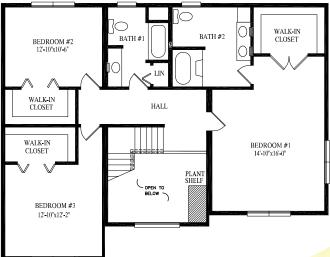






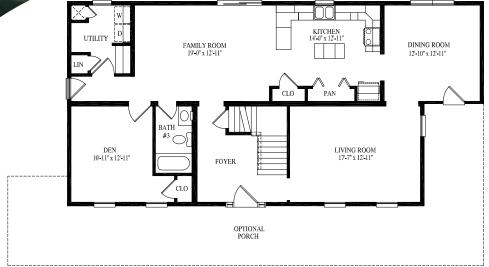
Berkshire

34' x 43' 3" 1331 sq. ft. 1st floor 34' x 43' 3" 1315 sq. ft. 2nd floor 2646 total sq. ft.



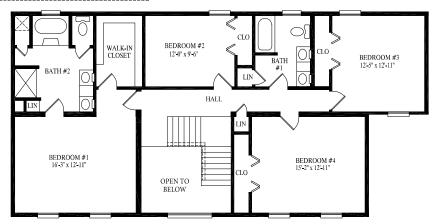


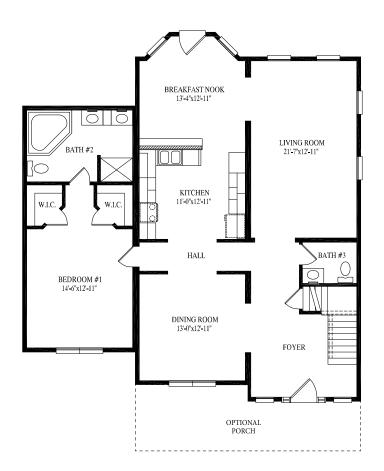


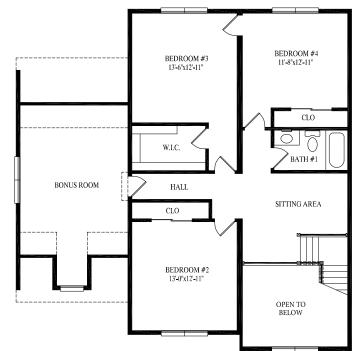


Montgomery

27' 6" x 56' 1430 sq. ft. 1st floor 27' 6" x 56' 1430 sq. ft. 2nd floor 2860 total sq. ft.








Hilshire

45' x 41' 3" 1566 sq. ft. 1st floor 42' x 41' 3" 1128 sq. ft. 2nd floor 2694 total sq. ft.



101101 89 900091





Brookmere

45' x 43' 3" 1581 sq. ft. 1st floor 40' 6" x 43' 3" 1148 sq. ft. 2nd floor 2729 total sq. ft.







Popular Exterior Options...







Reverse Gable



Reverse Gable w/Extension



Bump Out



Dormers



Set Back



Decorative Shingle Return



Shed Dormer



Porch Roof

MOEN

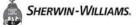
Buy it for looks. Buy it for life.*

Great Homes Start With Quality Products... Merillat



PLY GEM

Clarion







We are America's Cabing

NOTE: All renderings are artist's concepts only and may vary from actual home.

ESIDENTIA

NARRANTY



Professional Building Systems, Inc.

200 Custom Avenue Middleburg, PA 17842 Phone 800-837-4552 info@pbsmodular.com www.pbsmodular.com

Professional Building Systems is a division of Modular Building Systems of PA www.modularbuildingsystemsofpa.com

Your PBS Builder/Developer

Builders/Developers are not agents of Professional Building Systems.